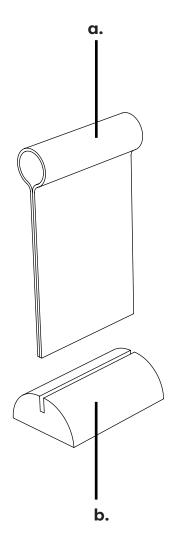
### components

**a.** base

**b.** *photo holder* 



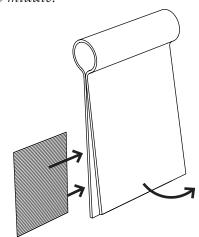
# installation & maintenance

To clean, just use a soft, damp cloth. To preserve the lustre of marble, clean the surfaces daily with neutral soap diluted in warm water. Use products free of aggressive substances such as alcohol, ammonia or similar. The use of these substances would cause cracks inside the material.

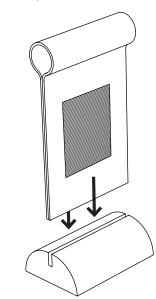
Antistatic detergents are preferred.



Open the lower part of the photo holder gently and place a photo in the middle.

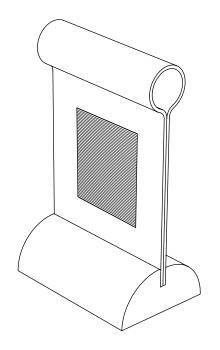


Insert the photo holder in the base.



3

Your photo holder is ready.



#### about

**use** indoor

**typology** *small photo holder* 

**year** 1968

**dimension** 13 x 10 x 28 [h] cm

materials base in marble,

photo holder in plexiglas

## warning

A If exposed to direct sunlight, the materials used in this product may show a natural chromatic variation.
A Poltronova will not be liable

A Poltronova will not be liable for products that are modified or used improperly.

A Poltronova will replace merchandise with manufacturing defects only if the appliance is intact in all its parts and provided with the original or equivalent packaging.

## poltronova



#### Centro Studi Poltronova per il design srl

via Lorenzo Bartolini 2, 50124 Firenze — Italy www.poltronova.it info@poltronova.it

